

FY26 Budget Presentation

Revenue Anticipation Note (RAN)

What is a Revenue Anticipation Note: RANs are a form of note or short-term loan that a government (WRTA) usually repays from a named revenue source within a period of one year

Interest Income that RANs generate is typically tax exempt at the federal level and may also be exempt at the state level

WRTA's main revenue sources include State Contract Assistance, Member Community Assessments, and Federal Operating Assistance

WRTA receives State Contract Assistance in three payments:

August / September – 50% November / December – 25% February / March – 25%

Local Assessments payments are received monthly, 1st payment is typically received 13 months after year end

Federal Operating Assistance is requested after expenses have been incurred. Typically 8 weeks after end of month



Status of Pandemic Era Federal Funding

Coronavirus Aid, Relief, and Economic Security (CARES)

Balance	\$12,300,791
Fiscal Year 2026 budgeted	<u>\$8,051,610</u>
Fiscal Year 2025 projected	\$545,105
Fiscal Year 2024 use	\$1,597,601
Fiscal Year 2023 use	\$5,126,705
Fiscal Year 2022 use	\$3,426,381
Fiscal Year 2021 use	\$4,626,360
Fiscal Year 2020 use	\$373,647
Original Apportionment	\$36,048,200

American Rescue Plan Act (ARPA)

Fiscal Year 2024 use	\$744,950
Fiscal Year 2025 projected Fiscal Year 2026 budgeted	\$1,182,952 \$902,356
Balance	<u>\$702,558</u> \$1,909,729



Worcester Regional Transit Authority Fiscal Year 2026 Consolidated Budget

		FY 2026 Budget	FY 2025 Budget	Increase / Decrease)	% Increase / (Decrease)
I.	Expenses:				
	Transit Services				
	Fixed Route	\$ 27,052,324	\$ 25,798,349	\$ 1,253,974	4.9%
	Demand Response	5,881,423	5,725,310	156,113	2.7%
	Brokerage / Customer Service	2,284,740	2,062,311	222,429	10.8%
	Administration	2,631,504	2,012,496	619,008	30.8%
	Debt Service	463,704	452,232	11,472	2.5%
	Management Fee	 441,216	 426,780	 14,436	3.4%
	Total Expenses	 38,754,911	 36,477,479	 2,277,432	6.2%
II.	Revenues:				
	Passenger Revenue	-	-	-	-
	MassDOT Community Transit Grants	136,480	210,054	(73,574)	-35.0%
	MassDOT Discretionary Grant	-	5,517,286	(5,517,286)	-100.0%
	Administration Revenues	256,882	237,140	19,742	8.3%
	Other - Non Transportation	 23,088	 26,311	 (3,223)	-12.2%
	Total Revenues	416,450	5,990,791	(5,574,341)	-93.0%
III.	Federal Operating Assistance:				
	Operating Assistance Special Rule	-	336,460	(336,460)	-100.0%
	CARES Act	8,051,610	545,105	7,506,505	1377.1%
	American Rescue Plan	902,356	1,182,952	(280,596)	-23.7%
	Operating Assistance Micro-Transit	573,240	521,127	52,113	10.0%
	Preventive Maintenance - Security	355,185	-	355,185	-
	Short Range Transportation Planning	400,000	-	400,000	-
	Project Administration	 22,952	 21,859	 1,093	5.0%
	Total Federal Operating Assistance	10,305,343	2,607,503	7,697,840	295.2%
IV.	Net Cost of Service	 28,033,118	 27,879,185	 153,933	0.6%
v.	Net Cost of Service Funding				
	A. State Contract Assistance	21,721,844	21,721,844	-	0.0%
	B. Local Assessments	6,311,275	6,157,341	153,934	2.5%
	Surplus / (Deficit)	\$ 	\$ -	\$ -	

Motion Requested

The Worcester Regional Transit Authority Advisory Board moves to accept the recommendation of its Audit and Finance Committee and approve the fiscal year 2026 budget in the amount of \$38,754,911 as presented





Communication Strategy for April 26, 2025 Schedule Changes

Board Approval to go to Public Meeting for Schedule Changes: November 21, 2024 **Initial Outreach Requesting Public Comment Began:** December 24, 2024 Public Meetings to Present Changes: January 7 | January 9 | January 16 | January 22 | January 27 **Tabling Events Hosted at Hub:** January 14 | January 15 | January 21 | January 23 Advisory Board Approved New Schedule Changes: February 20, 2025 Marketing Efforts for Finalized Schedules Began: April 11, 2025 **New Schedules Sent to Print:** April 11, 2025 Arrival of New Schedules: April 24, 2025

Communication Channels Deployed

WRTA is using multiple platforms to reach the public, including:



Website Pages & Alerts

Updated landing page with all NEW schedules



Door Hangers

Hung from the grab bars on each bus



Destination Board Messaging

Cycles through both the head sign and side sign of each bus



Shelter Posters

Posted on all WRTA owned shelters



Digital Signage

On display in the Hub lobby / community in English & Spanish



Social Media Campaigns Facebook and X



Website Pages & Alerts

System Alert: Schedule Changes Effective Saturday, April 26, 2025: ALL ROUTES



System Alart: Schedula Channes Effective Saturday, Anril 26, 2025: ALL POLI

<u>ATRW</u>

Routes & Schedules • Demand Response • Customer Service • About Us • Business with WRTA • Performance & Planning •

Schedule Changes Effective Saturday, April 26, 2025: ALL ROUTES

Home / Schedule Changes Effective Saturday, April 26, 2025: ALL ROUTES

Effective April 26, 2025

Schedule Changes are Coming to ALL ROUTES

Friday Service will Return on ROUTES 825 • 11 • 24

Click here to review the Upcoming Schedule Changes, that go in effect on April 26, 2025.

Affected Routes: All Routes



System Alert: Schedule Changes Effective Saturday, April 26, 2025. ALL ROUTIS Routes & Schedules > Demand Response • Customer Service • About Us • Business with WETA • Performance & Parrying • Connectus were requer true Lever Project Topology Home / Routes & Schedules / April 2025 Schedule Changes

Changes Are Coming to Your WRTA Ride!

WRTA is making system-wide schedule changes to boost bus reliability and improve on-time performance.

Additionally, Friday service is making a comeback on:

Route 825
 Route 11
 Route 24

These updates hit the road starting Saturday, April 26, 2025

Select your route below to see what's new:

ROUTE 1 - EFFECTIVE 4.26.25	ROUTE 2 – EFFECTIVE 4.26.25	ROUTE 3 - EFFECTIVE 4.26.25	ROUTE 4 - EFFECTIVE 4.26.25	ROUTE 5 - EFFECTIVE 4.26.25	ROUTE 6 - EFFECTIVE 4.26.25
ROUTE 7 - EFFECTIVE 4.26.25	ROUTE 825 - EFFECTIVE 4.26.25	ROUTE 11- EFFECTIVE 4.26.25	ROUTE 12 - EFFECTIVE 4.26.25	ROUTE 14 - EFFECTIVE 4.26.2	15
ROUTE 15 - EFFECTIVE 4.26.25	ROUTE 16 - EFFECTIVE 4.26.25	ROUTE 19 - EFFECTIVE 4.26.25	ROUTE 23 - EFFECTIVE 4.26.25	6 ROUTE 24 - EFFECTIVE 4.26.	25
ROUTE 26 - EFFECTIVE 4.26.25	ROUTE 27 - EFFECTIVE 4.26.25	ROUTE 29 - EFFECTIVE 4.26.25	ROUTE 30 - EFFECTIVE 4.26.25	6 ROUTE 31 - EFFECTIVE 4.26.	25
ROUTE 33 - EFFECTIVE 4.26.25	ROUTE 42 - EFFECTIVE 4.26.25				

Why WRTA Recommended Changing the Schedules:

· One of the main complaints received by WRTA is that buses are running late, and are not on-time.

WRTA buses were on-time an average of 61% from July 2023 through June 2024.

WRTA hears you! From the 2024 WRTA Customer Satisfaction Survey, 'buses arriving on-time' received the lowest satisfaction rating – 2.7 out of 4.
 Changes in the schedules account for possible increases in traffic, population, and ridership.

For questions or feedback, please contact us at csfeedback@therta.com

To view current schedules select the button below:



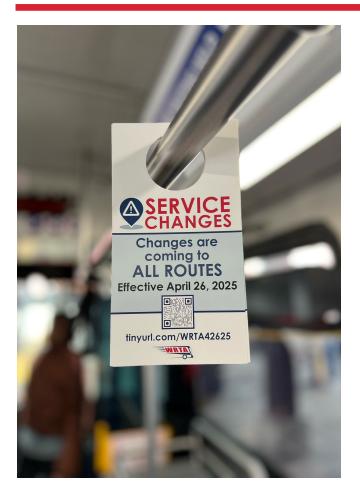
WRTA hosted a series of Public Meetings in January 2025 highlighting these changes. To view the presentation from these meetings, select the button below:







Door Hangers









Destination Board Messaging





Shelter Posters





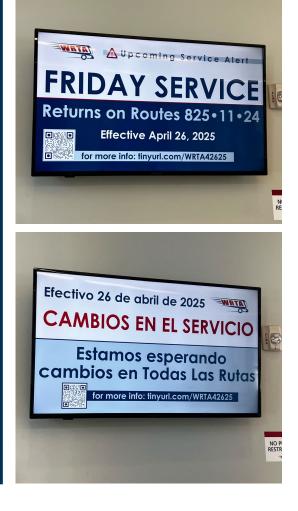




Digital Signage

Community Partner Outreach

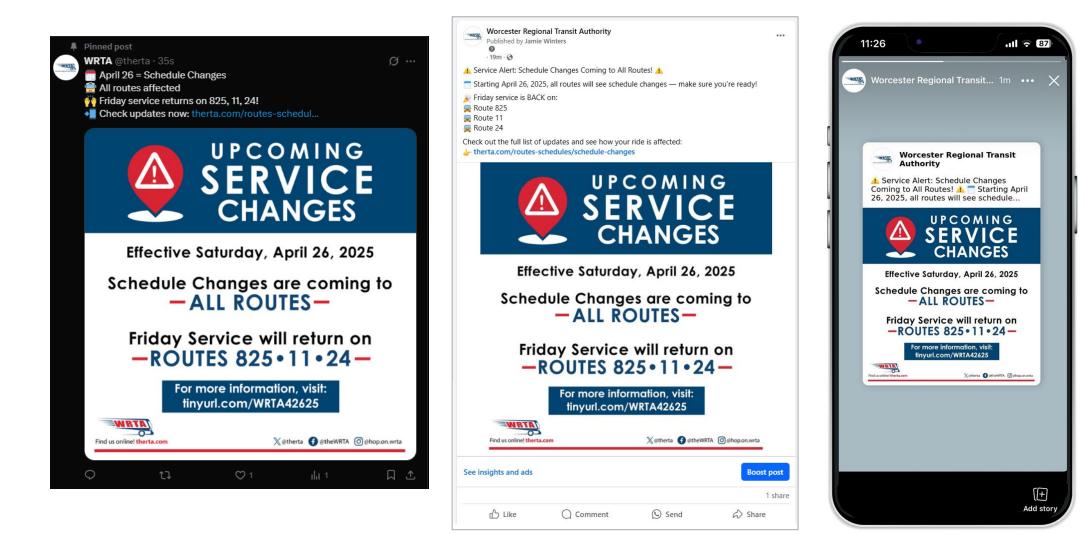
- Worcester Senior Center
- Worcester Public Library
- Genesis Club
- YWCA
- QCC







Social Media Campaigns





Performance Snapshot*

Website 700+ Page Visits

Facebook 3,789 Views / 17 shares

Twitter / X 496 Views / 4 shares

QR Code 491 Scans

*As of 4/16/25 @ 9:00 pm

		f X
× Post Analyt	ics	
WRTA @therta · A	pr 14 April 26 = Schedule Changes	
CHANGES Effective Solutions, Aper 2A, 2023 Schedule Changes are coming to ALE EQUIPE	in routes affected riday service returns on 825, Check updates now: therta.co	11, 24! m/routes-schedul
Ø	tì	Q
5	4	0
Impressions 🛈	Engagements ()	Detail expands ③
496	44	20
	New followers ③ O	Profile visits ① 1
	Link clicks ① 11	

